

MATSUNAMI MOUNTAIN

BRANDEN FRANCIS, BRENT RADEWALD, MARK GROTE, MARK HEARN, MATT BAER

A PLACE FOR PLAY



Play is a community building activity, and also a means for kids to be kids, drawing them away from the wake of the tsunami, while providing a social and developmentally engaging place to retreat. When children are happily occupied, the family can return to a sense of normalcy. As families refind their places within the community, redevelopment efforts have the potential to be strengthened and neighborly interactions will result. By providing this gathering space for locals of all ages, Ishinomaki can once again embody the spirit of collaboration that Japan is so persistently known for.



A METAPHOR OF FORM

The mountain motif is not only representative of traditional Japanese gardens and folklore, but also of the legend of survival and perseverance exhibited by Japan on March 11, 2011. Through this addition in Matsunami Park, the story of refuge and ascension is embodied and preserved to inspire hope for generations to come.





OVERVIEW

tsunami Mountain park design consists mountain play structures that encourage create their own path and scale their way op. The design also includes a sheltered area for adults, so that they may enjoy the he park and keep an eye on their children ool and relaxing space.






TUBE SLIDE


The element of exploration and discovery is evident in a series of play elements designed to provide varying levels of challenge.













CREATE YOUR OWN PATH


Ascension is the driving theme of this interactive space, challenging participants to determine their own unique path through a multitude of routes to "higher ground".



SHADED SEATING

A shaded seating area is provided to create a comfortable space for parents to observe their children. In addition, this centralized area may allow adults to interact and socialize, strengthening the relationships and therefore community of Ishinomaki.

ITT



CHOSEN MATERIALS



PEA GRAVEL



```
STONE
```



CONCRETE





TIRES

STEEL

ROPE

14104

POLYPROPYLENE





CEDAR

CHOSEN FLORA

This simple mix of low maintenance plants provides seasonal interest throughout the park.




GRASS



WISTERIA



DWARF JUNIPER



JAPANESE WHITE BIRCH

THE GIFT OF PLAY

Matsunami mountain will remain a longstanding monument to the friendship between the United States and Japan. It will stand as a gift that is dedicated to the members of Ishinomaki with the intention of aiding them in the rebuilding effort by providing a place for the community to reconnect and rebuild relationships, and as a gift of play to the children of Ishinomaki.



LILITI